



RF5I

Proximity Card & Pin code
Attendance & Access Controller
with TCP/IP n Wiegand 26 Interface

RF5I is the contemporary and innovative Proximity ID card time attendance also offering unparallel performance for physical access controller. Most physical time attendance and access security systems in use these days are based upon magnetic cards, identification numbers (IDs) and proximity cards. And lots of the end user wants to select the Proximity card reader for their project. So we Research and develop out this professional devices to offer to the correct market, that is RF5I

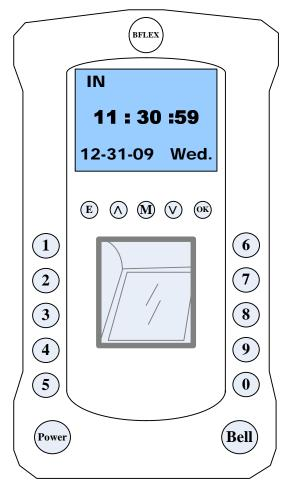
RF5I generally supports RS485/ TCP/IP and Wiegand 26 interface input/output and holds a broad compatibility to any Wiegand 26 Access Controller System. It has supper FUNCTION KEYS such as IN/OUT. Besides, it has BELL button and Alarm output. With the additional sound, it gives an easy verification to users whether he/she has the right to access or not. This model is so flexible when it comes to any request for customization such as back up batteries, language customization and etc. Basically this model is very user friendly because it has many features being built in this compact design.

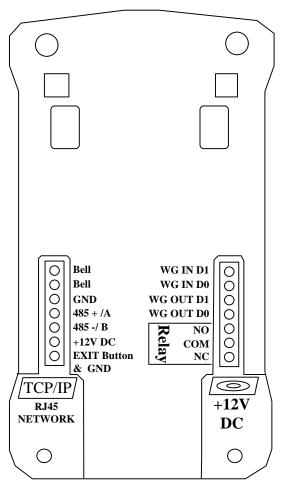
Application Fields:

Bursary, Bank, Army, Jail, R&D Institution, Universities, Schools, Security Management System of Government or Enterprise and any applications that require authorized fingerprint authentication to access the premises and for time attendance system..

72mmx90mmx35mm,1kg 0.01 seconds 100mm 1.0 seconds (1:10000cards) 1:N 10000 cards 10000 car
21.00mm 21.0 seconds (1:10000cards) 21:N
2 1.0 seconds (1:10000cards) 1:N 10000 cards - 10000Users (1 pin code and 1 card with or user ID) Pin code or Card Standalone 1000 Lines 82485, Wiegand 26, TCP/IP(10M/100M) RS232-USB Converter) YES (two pins) YES (Delay time can be reset in 1 to 10 second.) The relay can be switched between control relay and Alarm relay by the software. Yes RF5I_ID (125KHz card) RF5I_IC (13.56MHz card)
I:N I0000 cards - 10000Users (1 pin code and 1 card with or user ID) Pin code or Card Standalone I000 Lines RS485, Wiegand 26, TCP/IP(10M/100M) RS232-USB Converter) YES (two pins) YES (Delay time can be reset in 1 to 10 second.) The relay can be switched between control relay and Alarm relay by the software. Yes RF5I_ID (125KHz card) RF5I_IC (13.56MHz card)
10000 cards - 10000Users (1 pin code and 1 card with or user ID) Pin code or Card Standalone 1000 Lines 1200 Lines 12200 Lines 1232-USB Converter) (ES (two pins) (ES (Delay time can be reset in 1 to 10 second.) The relay can be switched between control related and Alarm relay by the software. (Pes (FSI_ID (125KHz card)) 125KHz card) 125KHz card (13.56MHz card)
- 10000Users (1 pin code and 1 card with or user ID) Pin code or Card Standalone 1000 Lines 1200 Lines RS485, Wiegand 26, TCP/IP(10M/100M) RS232-USB Converter) (ES (two pins) (ES (Delay time can be reset in 1 to 10 second.) The relay can be switched between control relay and Alarm relay by the software. (es RF5I_ID (125KHz card) RF5I_IC (13.56MHz card)
Standalone 1000 Lines 51200 Lines RS485, Wiegand 26, TCP/IP(10M/100M) RS232-USB Converter) (ES (two pins) (ES (Delay time can be reset in 1 to 10 second.) The relay can be switched between control relay and Alarm relay by the software. (Ses RF5I_ID (125KHz card) RF5I_IC (13.56MHz card)
I 000 Lines 51200 Lines RS485, Wiegand 26, TCP/IP(10M/100M) RS232-USB Converter) (ES (two pins) (ES (Delay time can be reset in 1 to 10 second.) The relay can be switched between control relay and Alarm relay by the software. (es RF5I_ID (125KHz card) RF5I_IC (13.56MHz card)
AS485, Wiegand 26, TCP/IP(10M/100M) RS232-USB Converter) (ES (two pins) (ES (Delay time can be reset in 1 to 10 second.) The relay can be switched between control relay and Alarm relay by the software. (es RF5I_ID (125KHz card) RF5I_IC (13.56MHz card)
RS485, Wiegand 26, TCP/IP(10M/100M) RS232-USB Converter) (ES (two pins) (ES (Delay time can be reset in 1 to 10 second.) The relay can be switched between control relay and Alarm relay by the software. (es RF5I_ID (125KHz card) RF5I_IC (13.56MHz card)
RS232-USB Converter) (ES (two pins) (ES (Delay time can be reset in 1 to 10 second.) The relay can be switched between control relay and Alarm relay by the software. (es RF5I_ID (125KHz card) RF5I_IC (13.56MHz card)
YES (Delay time can be reset in 1 to 10 second.) The relay can be switched between control relay and Alarm relay by the software. Yes RF5I_ID (125KHz card) RF5I_IC (13.56MHz card)
The relay can be switched between control relayed Alarm relay by the software. Yes RF5I_ID (125KHz card) RF5I_IC (13.56MHz card)
RF5I_ID (125KHz card) RF5I_IC (13.56MHz card)
RF5I_HID (all kinds of HID card)
Wiegand 26 input/output, support all Wiegand 26 access controller and a kind of wiegand 26 card reader
With simple controller (Build inside) 2 pins for push button Relay output to Em lock (NO,COM,NC)
20%-80%
5°C - + 60°C
2VDC@1.5A ,<1W
< 40kV
English Spanish French Hungarian

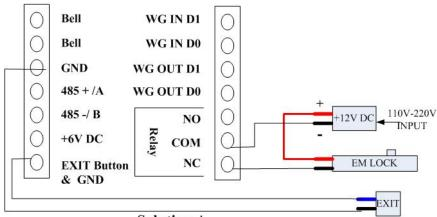
• This model offers ONE year warranty period for manufacturing defects.





The upside of case is made by plastic And the keypad is made by aluminum.

the base case is made by ZINC.

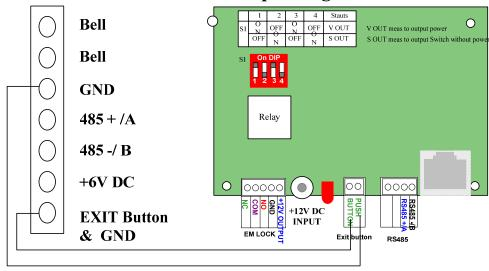


Solution A

It is easy to install. And the cost is economic. But this solution is not very safe.

- A) When the device was token away, the door will open
- B) When the device was out of power, the door can not be opened

Simple wiegand 26 controller



Solution B


It is the little safe solution. Because the extra controller was inside of the room. All the EMLOCK and exit button was connected with the extra controller.

- A) When the device was token away, the door will be little safe
- B) When the device was out of power, the door will be safe and it can not be opened

Simple wiegand 26 controller WG IN D1 WG IN D0 WG OUT D1 Relay WG OUT DO NO 0 00000 00 0000 COM PUSH +12V DC NC INPUT EM LOCK RS485 **Solution C**

This is the safe solution. Because the extra controller was inside of the room. The door will be safe even if the device was token away.

All the EMLOCK and exit button was connected with the extra controller. Only two Pins from the fingerprint device to the controller.(It is wiegand 26) (The distance should <50M)



Solution D

This is the BEST safe solution. Because the extra professional controller was inside of the room. The door will be very safe even if the device was token away. All the EMLOCK and exit button was connected with the extra controller. Only two Pins from the fingerprint device to the controller. (It is wiegand 26) (The distance should <50M)

And the professional controller will set authorization to each user by the registered user id, so that should be the best safe solution.